


## MONTHLY MEMBERSHIP PROGRESS REPORT

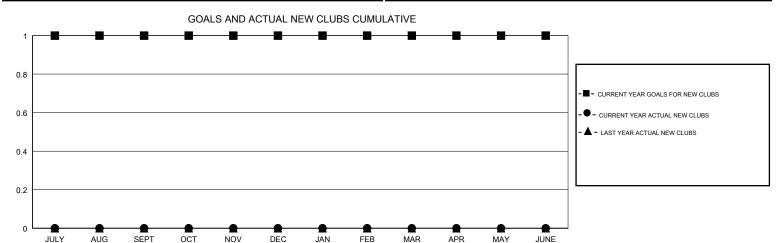
District 10

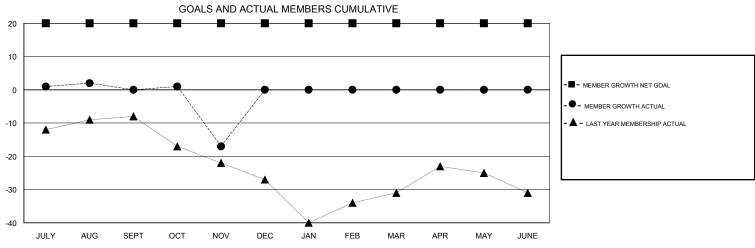
Results as of: 11/30/2018

**GMT CA** 









DROPPED CLUBS: 0  DROPPED MEMBERS		27 CLUBS OF 55 ADDED 1 OR MORE NEW MEMBERS	GENDER DISTRIBU  MALE  FEMALE  Women Percentage Fisca	1,069 (72.97%) 396 (27.03%)	
DECEASED	9	CLICK HERE FOR CUMULATIVE  MEMBERSHIP DATA	TOTAL FAMILY UNIT MEMBERS 2		243
CLUB CANCELLED	0		FAMILY MEMBERS PAYING HALF		123
OTHER	52				123
TOTAL	61				